

01-30 November 2023 | Online

Deep-cavity basket as potential DNA protective agent against oxidative damage

Chaired by **Dr. Alfredo Berzal-Herranz** and **Prof. Dr. Maria Emília Sousa**





Sanja Lj. Matić¹, Biljana Šmit¹, Petar B. Stanić^{1,*}, Radoslav Z. Pavlović² and Jovica Bađić³

¹ Department of Science, Institute for Information Technologies, University of Kragujevac, Jovana Cvijića bb, 34000 Kragujevac, Serbia;

- ² Northwestern University, 633 Clark St, Evanston, IL 60208, USA;
- ³ Ohio State University, 281 W Lane Ave, Columbus, OH 43210, USA.

* Corresponding author: petar.stanic@uni.kg.ac.rs









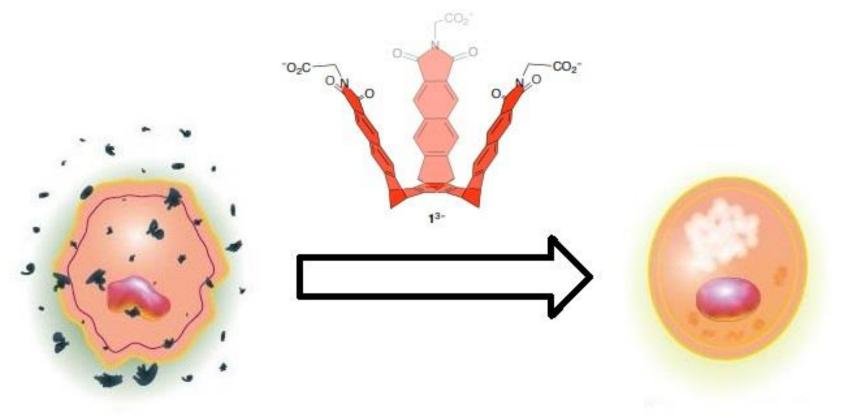


01-30 November 2023 | Online



Deep-cavity basket as potential DNA protective agent against oxidative damage

Graphical Abstract





01-30 November 2023 | Online



Abstract:

A novel vase-shaped molecular basket 1^{3-} , consisting of a deep nonpolar pocket of three napthalimide molecules fused to a bicyclic base, with polar glycine residues at the top was synthesized. Biocompatibility of the synthesized molecular basket was examined *in vitro*. The possible *in vitro* DNA protective potential of the newly synthesized deep-cavity basket 1^{3-} at several concentrations (25, 50, 100, 200, and 400 µg/mL) was investigated against hydroxyl and peroxyl radicals-induced DNA damage. Basket at lower concentrations (25, 50, and 100 µg/mL) almost completely protected DNA against hydroxyl and peroxyl radicals induced DNA damage. It can be concluded that the newly synthesized molecular basket in the range of concentrations tested showed a significant DNA-protective potential against oxidative modifications of DNA caused by the harmful effects of free radicals.

Keywords: molecular baskets; cavitand; biocompatibility; DNA protection

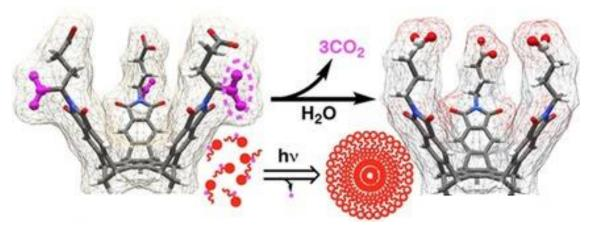


01-30 November 2023 | Online



Introduction

The emergence of molecular baskets in host-guest chemistry has opened doors to various interesting possible medicinal concepts, such as toxin scavenging and application of these supramolecules as drug transporters, as well as administrative antidotes in therapy (Border et al., 2019).



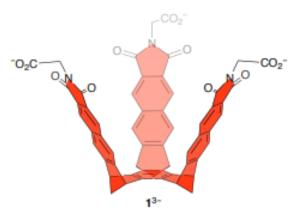
As presented by Border et al. (2019) the basket illustrated above undergoes chemical (decarboxylation) and conformational transformations upon irradiation, thus trapping the unwanted molecule. The transformed basket with the encapsulated molecule is less soluble and easily removed from the system.



01-30 November 2023 | Online



A deep cavity vase shaped molecular basket 1^{3-} was synthesized for the purpose of developing an antidote for anticancer drug mitoxantrone overdose during cancer treatment. The basket was synthesized by functionalizing and extending the sides of a previously published *tris*-naphthalene basket *t*-NB (Lei et al., 2020).



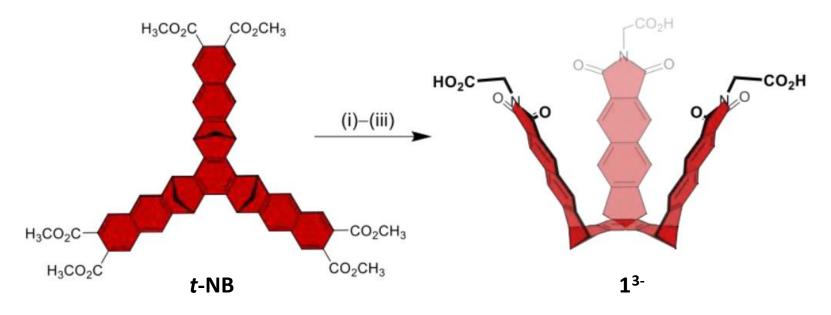
It consists of a deep nonpolar pocket of three napthalimide molecules fused to a bicyclic base, with polar glycine residues at the top.



01-30 November 2023 | Online



The methyl ester groups of **t-NB** were hydrolyzed and the hexaacid basket derivative was converted to *tris*-anhydride upon treatment with Ac_2O . The *tris*-anhydride was then underwent condensation with glycine to form the deep cavity basket **1**³⁻.



(i) LiOH/THF/ Δ ; (ii) Ac₂O/ Δ ; (iii) GlyOH/Cs₂CO₃/AcOH



01-30 November 2023 | Online

Results and discussion

The purpose of this study is to determine the *in vitro* DNA protection potential of the deep cavity basket **1**³⁻ against hydroxyl and peroxyl radicalsinduced DNA damage in order to assess its biocompatibility.

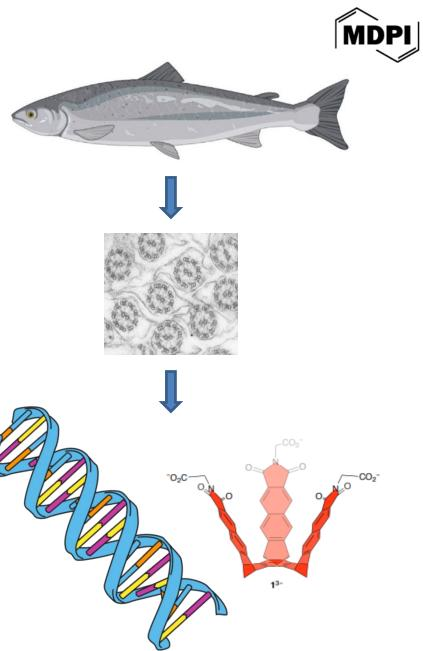






01-30 November 2023 | Online

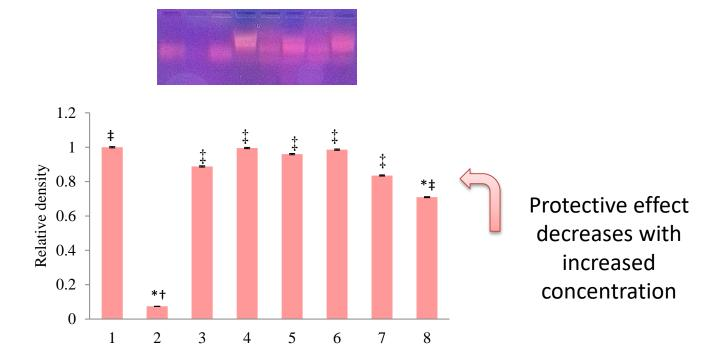
The protective effect of the deep cavity molecular basket 1^{3-} (25, 50, 100, 200, and 400 μ g/mL) against hydroxyl radical induced DNA damage was assessed using salmon sperm DNA (Lin et al., 2008) and quercetin (100 μ g/mL) as a standard drug (Poorna et al., 2013). The protective effect of newly synthesized compound (25, 50, 100, 200, and 400 μ g/mL) against peroxyl radical induced DNA damage was assessed as previously described by Zhang et al. (2017).







01-30 November 2023 | Online



Protective effect of newly synthesized molecular basket 1^{3-} against hydroxyl radical-induced DNA damage. DNA from salmon sperm (1, negative control), DNA damage control (2, positive control), quercetin (3, 100 µg/mL, standard), newly synthesized molecular basket in concentrations of 25, 50, 100, 200, and 400 µg/mL (4, 5, 6, 7, and 8). *p < 0.05 when compared with the negative control,

 $^{+}p < 0.05$ when compared with the standard, $^{+}p < 0.05$ when compared with the positive control



01-30 November 2023 | Online



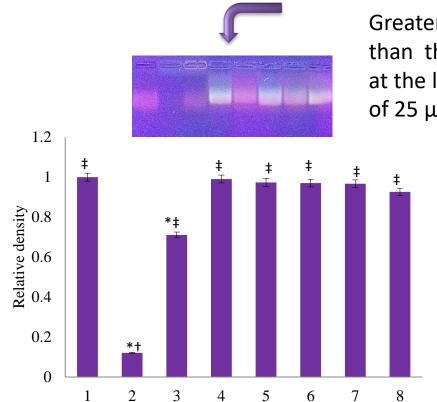
The *in vitro* DNA protective activity of the deep cavity molecular basket 1^{3-} at various concentrations (25, 50, 100, 200, and 400 μ g/mL) against hydroxyl and peroxyl radicals-induced DNA damage decreases with the increase in concentration with the maximum effect at a concentration of 25 μ g/mL and with a greater potential than the applied standard.

The results indicate the absence of a dose–response correlation, since the lower concentration was found to be more effective.





01-30 November 2023 | Online



Greater protective effect than the applied standard at the lowest concentration of 25 µg/mL

Protective effect of newly synthesized molecular basket 1³⁻ against peroxyl radical-induced DNA damage. DNA from salmon sperm (1, negative control), DNA damage control (2, positive control), quercetin (3, 100 µg/mL, standard), newly synthesized molecular basket in concentrations of 25, 50, 100, 200, and 400 µg/mL (4, 5, 6, 7, and 8). *p < 0.05 when compared with the negative control, *p < 0.05 when compared with the standard, *p < 0.05 when compared with the positive control



01-30 November 2023 | Online



Conclusions

It can be concluded that the deep cavity molecular basket 1^{3-} in the range of concentrations tested showed a significant DNA-protective potential against oxidative modifications of DNA caused by the harmful effects of free radicals.



01-30 November 2023 | Online



References

Border, S. E.; Pavlović, R. Z.; Lei, Z.; Gunther, M. J.; Wang, H.; Cui, H; Badjić, J. Light-triggered transformation of molecular baskets into organic nanoparticles. Chem-Eur J. 2019, 25, 273-279.

Lei, Z.; Gunther, M. J.; Gunawardana, V. W. L.; Pavlović, R. Z.; Xie, H.; Zhu, X.; Keenan, M.; Riggs, A.; Badjić, J. A highly diastereoselective synthesis of deep molecular baskets. Chem. Commun. 2020, 56, 10243-10246.

Lin, Y. W.; Wang, Y. T.; Chang, H. M.; Wu, J. S. B. DNA protection and antitumor effect of water extract from residue of jelly fig (*Ficus awkeotsang* Makino) achenes. J. Food Drug. Anal. 2008, 16, 63-69.

Poorna, C.A., Resmi, M., Soniya, E., 2013. *In vitro* antioxidant analysis and the DNA damage protective activity of leaf extract of the *Excoecaria agallocha* linn Mangrove plant. In: Stoytcheva, M. (Ed.), Agricultural Chemistry. Intech, UK.

Zhang, L. L.; Zhang, L. F.; Xu, J. G.; Hu, Q. P. Comparison study on antioxidant, DNA damage protective and antibacterial activities of eugenol and isoeugenol against several foodborne pathogens. Food Nutr. Res. 2017, 61, 1353356.



01-30 November 2023 | Online



Acknowledgments

This research was supported by the Ministry of Science, Technological Development, and Innovation, Republic of Serbia, (Grant No. 451-03-47/2023-01/200378).